

PROJECT:

CATALOG #:

FIXTURE TYPE:

NOTES:


VLB Versatile Low Bay



The VLB Versatile Low Bay Gen 1 Series is a low bay vapor tight designed with two-piece die-cast aluminum housing instead of traditional plastic and fiberglass. This great value and heavy-duty luminaire can be used for a wide range of applications from warehouses to factories. This luminaire features integral heat sink fins that uses conductive and convective cooling for optimal thermal management. Additionally, the LED driver is mounted to the casting for luminaire longevity and low operating temperature. Increase energy savings and reduce maintenance costs with the hassle-free VLB Series that is designed to last.

APPLICATIONS

Parking Garages, Gymnasiums, Factories, and Warehouses



Low Bay Distribution

OPTIONS



ORDERING GUIDE EXAMPLE: VLB 2 60 G1 4K								
Luminaire Type	Size	Lumen Output	Distribution	Generation	Voltage	ССТ	Finish	Options
VLB= Versatile Low Bay	2= 2ft	60= 6,000 Lumens/ 45 Watts 90= 9,000 Lumens/ 70 Watts 120= 12,400 Lumens/ 95 Watts	BLANK= Low Bay	G1	BLANK= 120-277V	4K= 4000K 5K= 5000K	BLANK= White	BLANK= No Option SRP-280= Trans remote programmer used for LRD-509 series sensor BR1819P-B-P-D-S= PIR Motion/Photo Sensor, 120/277V AC, 1-10V Dimming (Choose one) L1= 360° Lens (Max. 25ft mounting height) L2= 360° Lens (Max. 40ft mounting height) EL UNV-8W= Emergency Backup Kit VLB-VHOOK= V-hook

Due to continuous product improvements, specification and/or equipment updates may change without notice.



PERFORMANCE INFORMATION

SERIES NUMBER	WATT	LUMENS	сст	EFFICACY (lm/W)	REPLACEMENT	
VLB 260G14K	45W	5,800	4000K	129	2 Lamp T8 32W	
VLB 2 60 G1 5K	45W	6,000	5000K	133	or 150W MH	
VLB 2 90 G1 4K	70W	9,000	4000K	129	2 Lamp T5HO 54W	
VLB 2 90 G1 5K	70W	9,400	5000K	134	or 175W MH	
VLB 2 120 G1 4K	95W	12,400	4000K	131	4 Lamp T8 32W or 250W MH	
VLB 2 120 G1 5K	95W	13,000	5000K	137		



SPECIFICATIONS

HOUSING

The industrial-strength two piece die-cast aluminum housing contains integral heat sink fins for optimal thermal management. The LED driver is mounted in direct contact to the casting for low operating temperature and longevity.

AMBIENT TEMPERATURE

Suitable for use in -40°C to +45°C (-40°F to 113°F)

MOUNTING

Surface or chain mounting (accessories not included). Recommended mounting height between 10-20 ft.

EFFICACY

Up to 137 lumens per watt (see individual wattage data)

CCT AND CRI 4000K and 5000K CCT available; 80 CRI

LENS Low Bay distribution

ELECTRICAL

Standard 120-277V with 50/60Hz operation. Standard 0-10V dimming.

FINISH

White Polyester Powder finish

LIFESPAN

100,000 hours based on LM-80 results (temperature 25 $^{\circ}\mathrm{C}$)

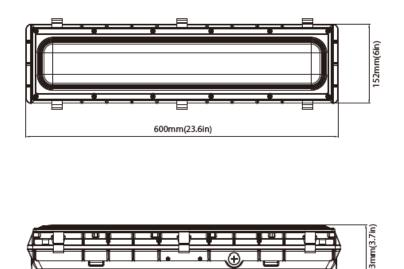
WARRANTY

10-year limited warranty. This product is eligible for the Labor Warranty. Comprehensive warranty terms can be located on www.slgus.com.

CERTIFICATIONS

UL Listed for wet locations. FCC compliant. DesignLights Consortium® (DLC) Standard 5.1 qualified product. Not all versions of this product may be DLC qualified. Please visit www.slgus.com to confirm which versions are qualified.

DIMENSIONS





Due to continuous product improvements, specification and/or equipment updates may change without notice.

©2022 Spring Lighting Group. All Rights Reserved.



OPTIONS



BRI819-P-B-P-D-S Motion Sensor, 1-10V Dimming

The **BR1819-P-B-P-D-S** provides multi-level occupancy control with 1-10V adjustable dimming. This motion sensor can be attached externally to the fixture. Requires L1 or L2 lens depending on the mounting height.

Operation Voltage	Shape	Adjustable Time Delay	Operation Temperature	Mounting Height for L1	Mounting Height for L2
120/277V	Cone	10 sec - 60 min (adjustable)	-40°F to 167°F (-40°C to 75°C)	Max 25ft*	Max 40ft**

*Covers a 30 ft diameter when the mounting height is 25 ft.

 $^{*\,*}\mbox{Covers}$ a 60 ft diameter when the mounting height is 40 ft.

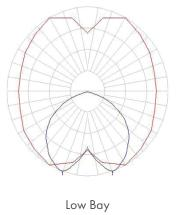
ELECTRICAL DATA

		CURRENT (A)				
SERIES NUMBER	DRIVER CURRENT	NOMINAL POWER (W)	120V	208V	240V	277V
VLB 2 60 G1 4K	1120	45	0.38	0.22	0.19	0.16
VLB Z OU GT 4K	1200	45				
	1750	70	0.58	0.34	0.29	0.25
vlb 2 90 G1 4K	1850	70				
VLB 2 120 G1 4K	2500	95	0.79	0.46	0.40	0.34
VLB Z IZU GT 4K	2600	40				

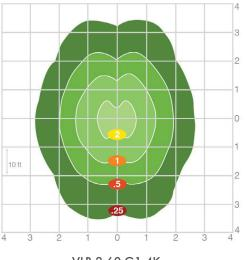
Due to continuous product improvements, specification and/or equipment updates may change without notice.



PHOTOMETRIC



Low Bay Horizontal Beam Angle: 112.5 Vertical Beam Angle: 91.3



VLB 2 60 G1 4K

Due to continuous product improvements, specification and/or equipment updates may change without notice.