


SCL Slim Cove Light



The SCL Slim Cove Light Series delivers the utmost in soft illumination to unify and enhance architectural spaces in 1 ft, 2 ft, 3 ft, and 4 ft sizes. This cove light features injection-molded optics and TRIAC dimming that is ideal for a wide range of applications including recessed ceiling coves, ceiling trays, ledges, under cabinets, crown molding, and more. This small scale design allows the fixture to be installed virtually anywhere and includes easy-toinstall mounting clips.

APPLICATIONS

Indirect lighting solutions for ceiling coves, ceiling trays, ledges, crown molding, under cabinets





PERFORMANCE INFORMATION

SERIES NUMBER	WATT	lumens	ССТ
SCL 1 4 G1 35K	4W	350	3500K
SCL 2 8 G1 35K	8W	750	3500K
SCL 3 12 G1 35K	13W	1,150	3500K
SCL 4 16 G1 35K	16W	1,550	3500K



PLUGS & ACCESSORIES



SCL-WC7



SCL-EC

SCL-C





ORDERIN	g guide						EXAMPLE:	SCL 1 4 G1 35K
Luminaire Type	Trim Size	Lumen Output	Generation	Voltage	CRI	ССТ	Finish	Plugs
SCL Slim Cove Light	1 = 1 ft 2 = 2 ft 3 = 3 ft 4 = 4 ft	4= 350 Lumens 8= 750 Lumens 12= 1,150 Lumens 16= 1,550 Lumens	G1	BLANK= 120V	BLANK= 90CRI	27K 2700K 35K 3500K 50K 5000K	BLANK= White	SCL-PC48= 48" Cable with plug SCL-WC7= 7" Wiring Cable
ACCESSORIES								
SCL-EC12= 12	Extension Cable " Extension Cab 4" Extension Ca	scL-EC70= 70			GCL-C= Coupler			

Due to continuous product improvements, specification and/or equipment updates may change without notice.

NOTE: 120V for connections up to 100ft.



SPECIFICATIONS

HOUSING

Extruded aluminum housing

AMBIENT TEMPERATURE

Suitable for use in -4°F to 105°F

MOUNTING

Surface mount. Two (2) fabricated stainless steel clips provided per fixture. Optional Pendant Mount (accessories not included).

EFFICACY

Up to 99 lumens per watt (see individual wattage data)

CCT AND CRI

 $2700 \text{K},\,3500 \text{K},\,\text{and}\,5000 \text{K}$ CCT available; CRI 90

LENS Extruded frosted acrylic lens

OPTICS

120° beam spread with general diffuser

WARRANTY

5-year limited warranty. Comprehensive warranty terms can be located on www.slgus.com.

ELECTRICAL

120V for connections up to 100ft. Integral driver on board with built-in circuit protection. Standard TRIAC dimming.

LIFESPAN

L70 life >50,000 Hrs (77°F)

FINISH

Polyester powder coat finish. Semi-Gloss White for exterior housing.

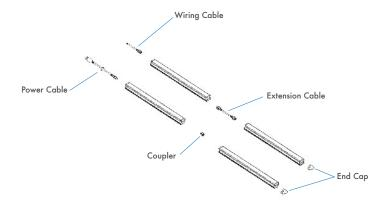
CERTIFICATIONS

UL Listed for dry and damp locations. Recommended for indoor use only.

DIMENSIONS



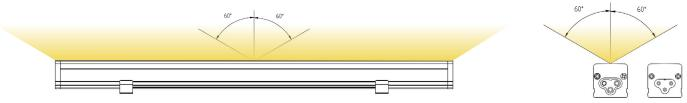




Due to continuous product improvements, specification and/or equipment updates may change without notice.



LIGHT DISTRIBUTIONS



PERFORMANCE DATA

Product Series	Wattage	Lumens	сст	Efficacy (Lm/W)
SCL 1 4 G1 27K	4W	343	2700K	86
SCL 2 8 G1 27K	8W	735	2700K	92
SCL 3 12 G1 27K	13W	1,127	2700K	90
SCL 4 16 G1 27K	16W	1,519	2700K	95
SCL 1 4 G1 35K	4W	350	3500K	88
SCL 2 8 G1 35K	8W	750	3500K	94
SCL 3 12 G1 35K	13W	1,150	3500K	92
SCL 4 16 G1 35K	16W	1,550	3500K	97
SCL 1 4 G1 50K	4W	357	5000K	89
SCL 2 8 G1 50K	8W	765	5000K	96
SCL 3 12 G1 50K	13W	1,173	5000K	94
SCL 4 16 G1 50K	16W	1,581	5000K	99

COMPATIBLE DIMMERS

Manufacturer	Dimmer		
Lutron	DVCL-153PL		
Lutron	DELV-300P		
Lutron	CTCL-153P		
Lutron	S-600P		
Lutron	CTELV-303P		
Lutron	LGCL-153P		
Lutron	MACL-153M		
Leviton	6684		

ELECTRICAL LOAD

		(A)
Series Number	Wattage	120V
SCL 1 4 G1 35K	4W	0.03
SCL 2 8 G1 35K	8W	0.06
SCL 3 12 G1 35K	13W	0.11
SCL 4 16 G1 35K	16W	0.13

Due to continuous product improvements, specification and/or equipment updates may change without notice.



ACCESSORIES



Coupler SCL-C



2pc Clips & Screws (included) PS

Extension Cable

SCL-EC Available in 6", 12", 24", 36", and 70" lengths



Power Cable SCL-PC Available in 48" length

Wiring Cable SCL-WC Available in 7" length

11 13

Due to continuous product improvements, specification and/or equipment updates may change without notice.